

## **Level Indicator**

#### **Glass Tube indicator**

With threaded or flanged connection

Type 460

### Application:

For liquid level indication on tanks, boilers and silos. Version for up to 25 bar operating pressure with threaded or flange connection and additional one-sided outlet for complete emptying. Optional impact protection available with or without scale.

Operating pressure: Up to 25 bar

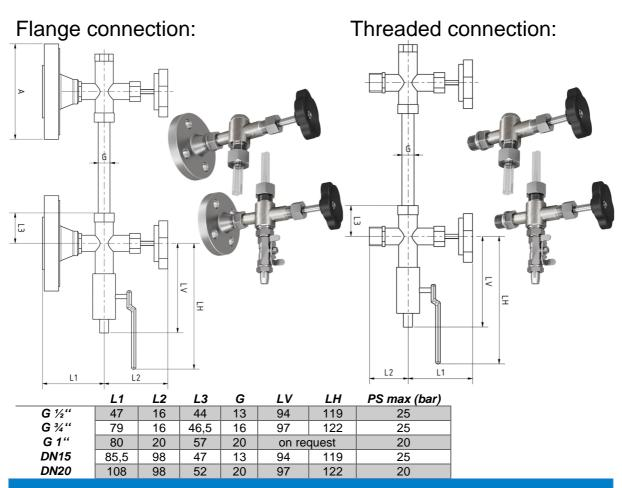
#### Operating conditions:

Temperature:	200	°C
Pressure:	25¹	Bar

<sup>&</sup>lt;sup>1</sup> depending on design see table below

#### Materials:

Frame:	1.4571		
Glass:	Borosilicate-Glass		
Gasket:	PTFE		
impact	Made of Plexiglas tube with		
protection:	and without display scale		
(optional)			



### Installation instructions:

When installing, make sure that the sockets are exactly aligned in order to avoid stresses in the glass tube!



# **Level Indicator**

#### **Glass Tube indicator**

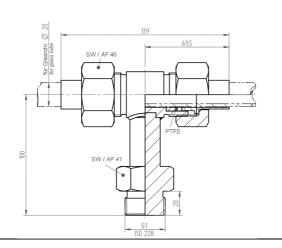
With threaded or flanged connection

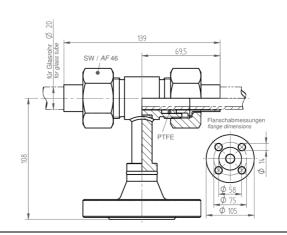
**Type 460** 

#### Notice:

For lengths greater than 1500mm, additional intermediate brackets are required! In such cases we draw your attention to the necessity.

Dimensions glass tube intermediate holder and mounting option G 1" and DN20 G 1" and DN20

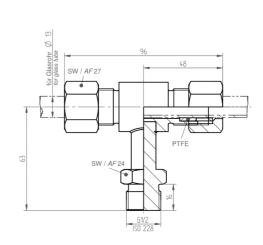




126 SW / AF 32 PTFE

SW / AF 32

G 3/4



G 1/2" and DN15



# **Level Indicator**

#### **Glass Tube indicator**

With threaded or flanged connection

**Type 460** 

#### Produktcode:

		Connection	Nominal- width	centre-to- centre distance	Impact protection/ Indicator scale
11	460	1: Thread 2: Flange	1: G ½" / DN15 2: G ¾" / DN20	On Request	with impact protection     without impact protection
			3: G 1"		3: with impact protection and display scale

ACI Typ 460

Flange

Example: DN20 11-460-2-2-1000-1

1000 mm long

with impact protection

## Recommendation:

Impact protection should be used to minimize bending stresses!